# **CROWD SUPPLY**

## Circuit Stickers Holiday Greeting Card Brighten your holiday greetings with these beautiful, customizable cards that light up.

Let your creativity kick in this holiday season with the Chibitronics Holiday Greeting Cards. Assemble your circuit on each card in minutes, and watch it transform an ordinary card into a light-up card! Personalize your card with a special message, or add your own drawings and designs. Now you're ready to send a light-up holiday card to someone special.



## The Kit

- 1 snowflake card
- 1 dove card
- 1 DIY light-up frame card
- 6 white LEDs
- 3 coin-cell batteries
- 1 roll 3mm copper tape
- 3 star paperclips

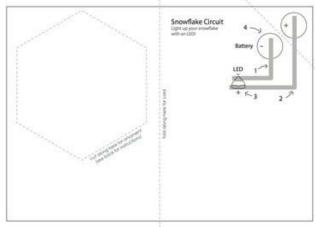
- 3 envelopes
- Easy-to-follow instructions



# The Cards

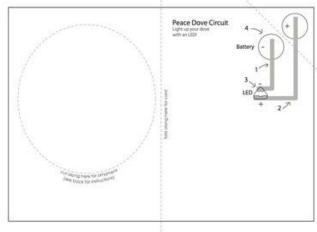




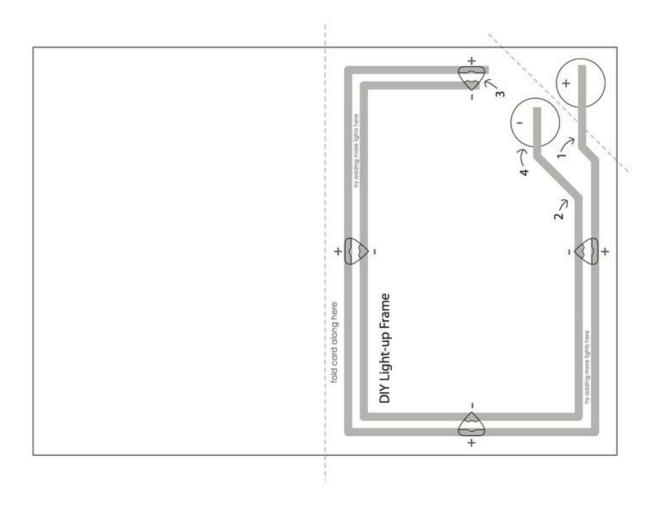


### Seasons Greetings snowflake





Peave Dove



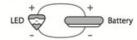
DIY light-up frame

# Instructions



### HOW DOES THE CIRCUIT WORK?

When you connect the LED and battery with copper tape in this loop:



electricity will flow through the LED causing it to shine. The "+" wide side of the LED sticker needs to connect to the "+" side of the battery and the "-" pointy side of the sticker to the "-" side of the battery. This continuous loop is called a complete circuit.

To turn on multiple LED lights with one battery, you can make a **parallel circuit**. Here, we create multiple loops connecting the "+" of the LEDs to the "+" of the battery and "-" of the LEDs to the "-" of the battery:



You can keep adding more LEDs to your circuit this way. Keep in mind, the more LEDs you have in your circuit, the faster your battery will drain. Happy circuit crafting!

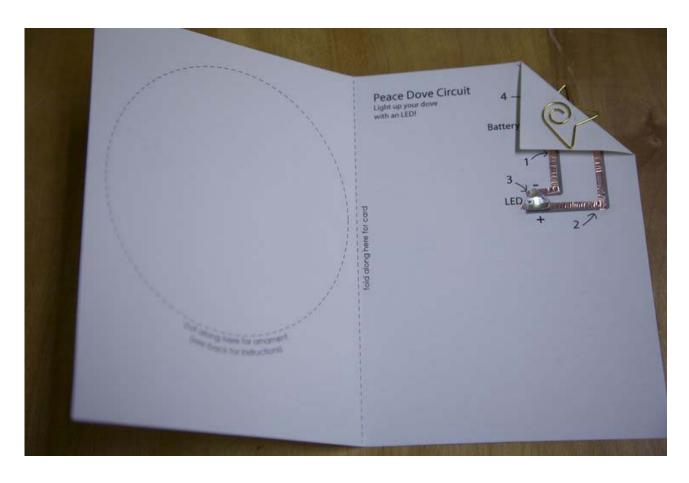
#### TROUBLESHOOTING TIPS:


- . Check battery is placed with + face up.
- Check the LED is pointed ("-" side) toward the circle
- Smooth out wrinkled copper tape with an eraser for better connections to the LED
- Press firmly on the metal pads of LEDs to ensure strong connections between the stickers and copper tape

Have questions? Want more projects? Check out chibitronics.com



These easy-to-follow instructions are provided in the kit.







Spread some holiday cheer this season, with the Chibitronics Holiday Greeting Cards.